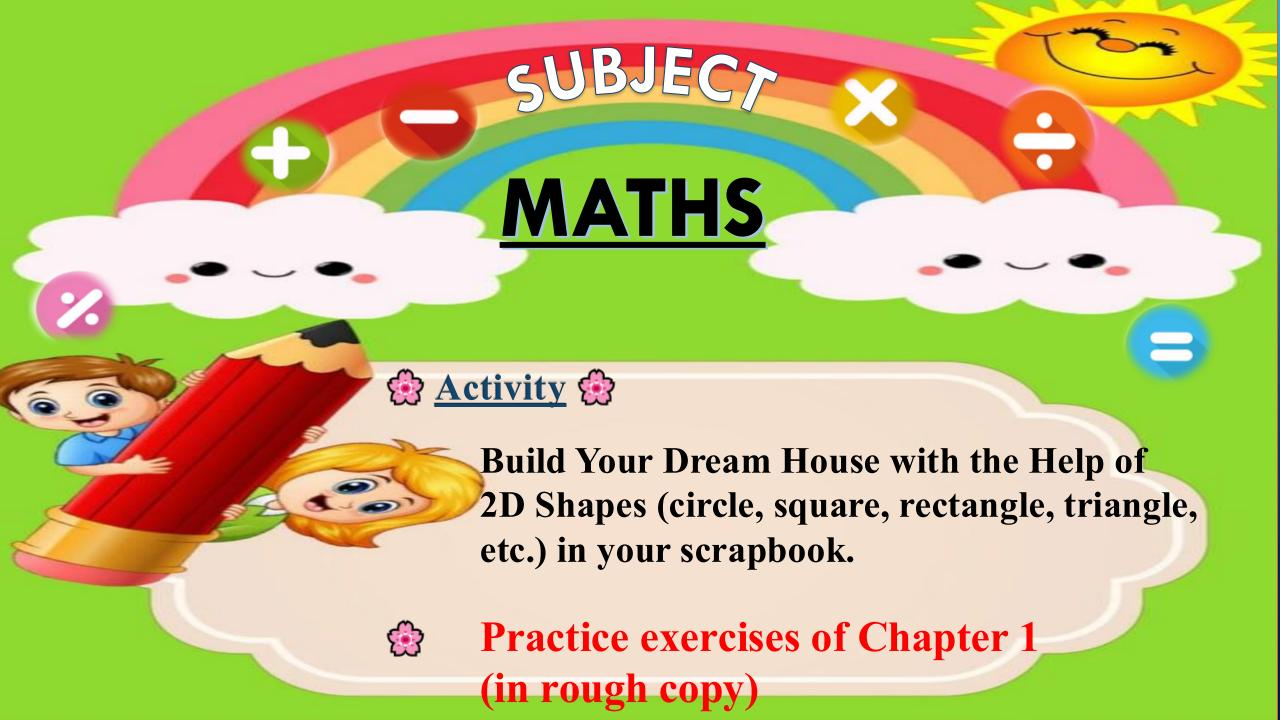
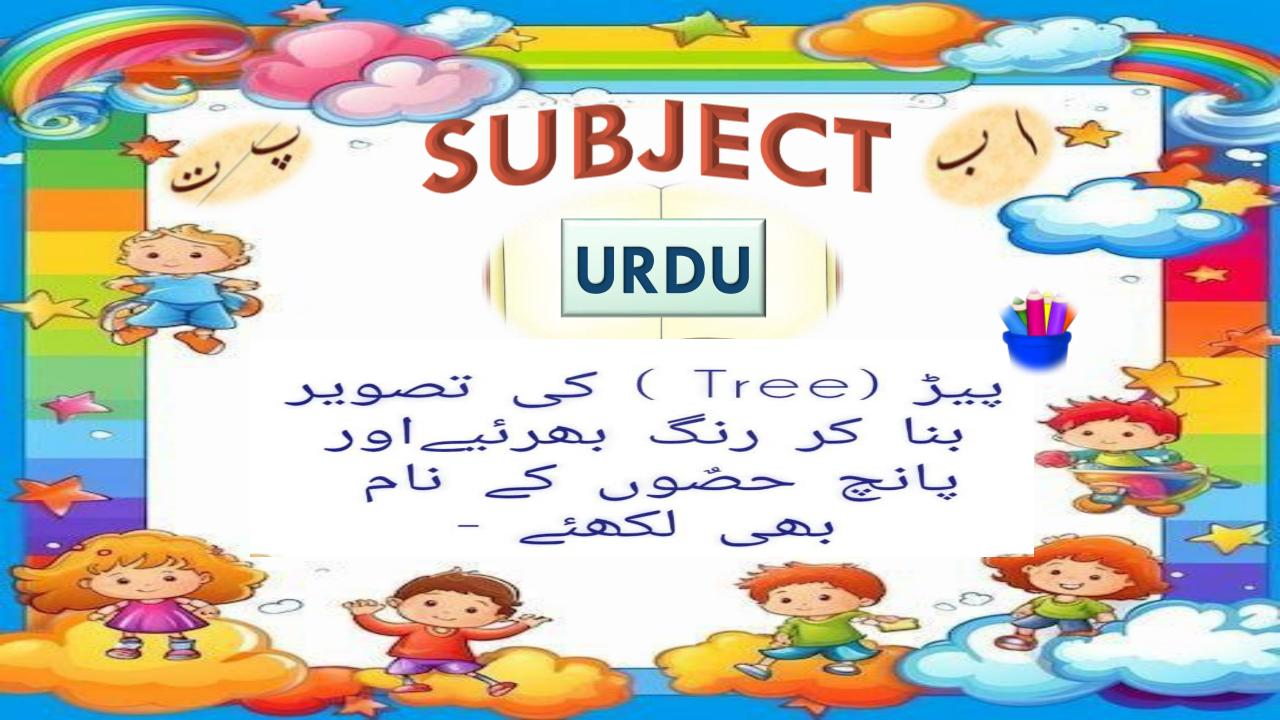


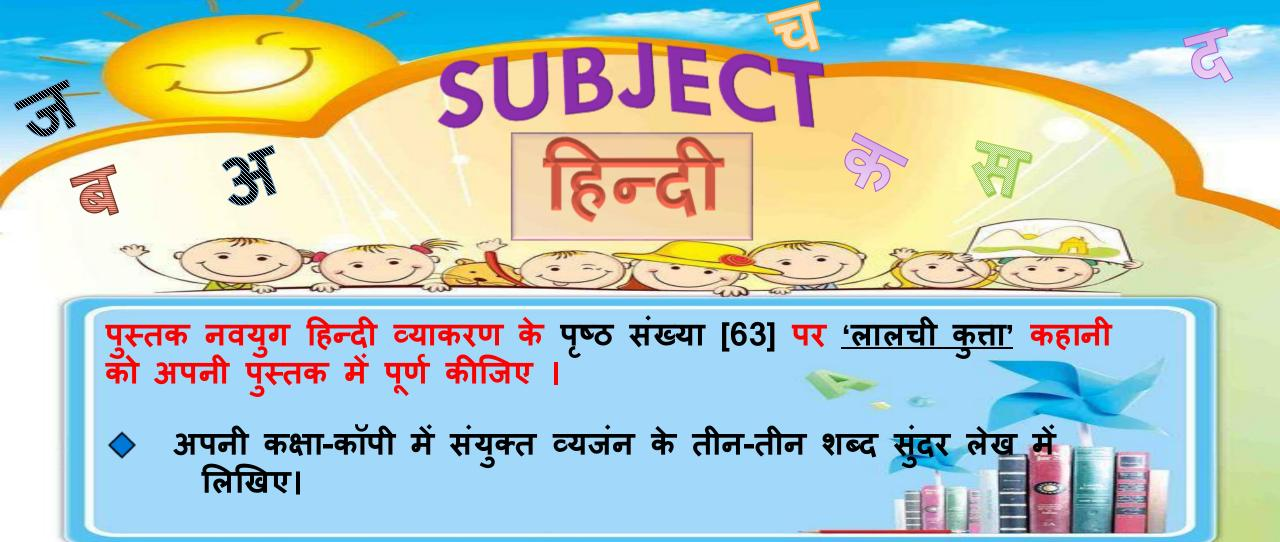




- 1- In a scrap book create a collage of different places in your neighbourhood with their names.
- 2- Draw or paste pictures of things you do to take care of your body.







P.T-1 के सभी लिखित कार्य को अपनी रफ़-कॉपी में लिखकर याद कीजिए



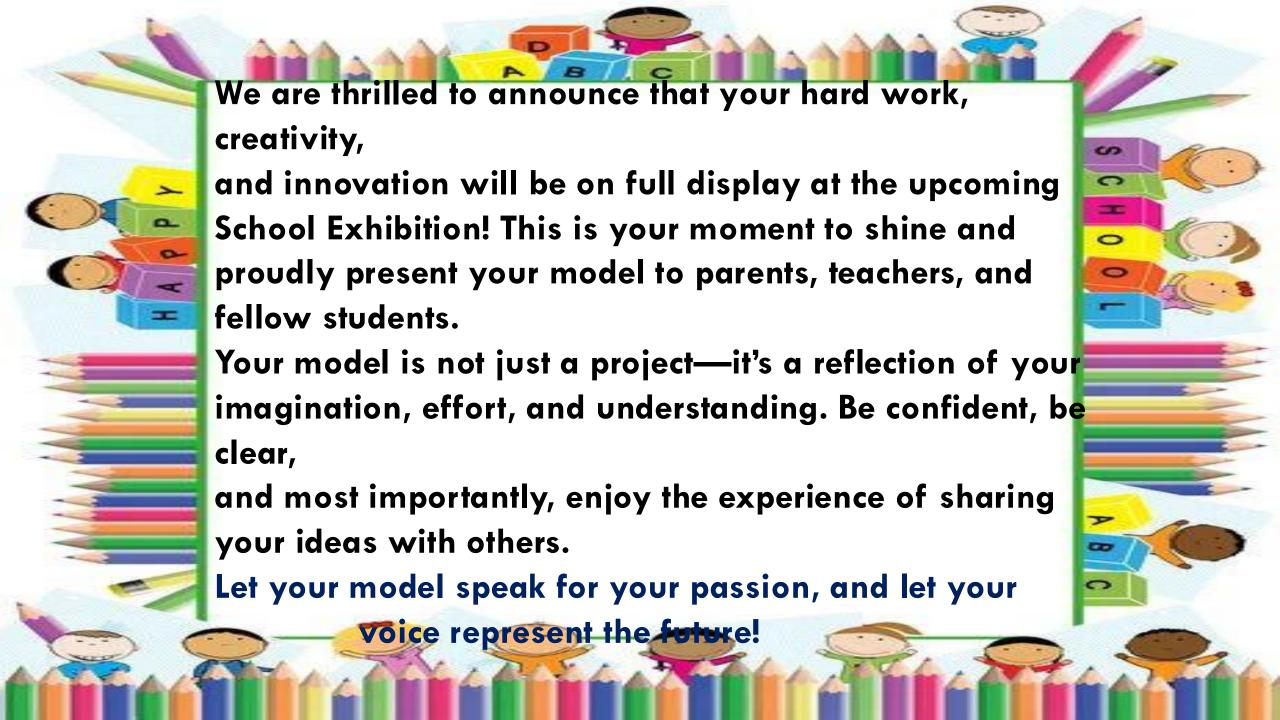
As the holiday season approaches, it's time to sprinkle a little magic into your holiday homework! 😯 🛠

Think of this as your chance to explore, create, and let your imagination run wild. Whether it's crafting a story,

designing a project, or diving into a new book, make it fun and exciting!

Remember, the goal is to learn and enjoy. 😊 😊

"Create a working model showcasing the different parts of speech. \*Be creative!\* Use visual aids, diagrams, or interactive elements to illustrate.



## Topics for the models are as follows:-

- Roll.no. \*1 to 10\* Common Nouns.
- Roll.no. \*11 to 20\* Proper Nouns.
- Roll.no. \*21 to 30\* Adjectives.
- Roll.no. \*31 to 40\* Verbs.
- Roll.no. \*41 to 50\* Articles.
  - \* Points to remember \*
- 1. \* Project/Model and Homework Submission\*: The project or model will be submitted on 18th of July. (No extension will be given)
- 2. \* Reference Video\*: A video will be shared with you all to guide for the project or assignment.
- 3. \*Marks Allocation\*: Marks will be allocated when students submit their model. The best models will be displayed in English exhibition.
- 4. \*Prize for Best Holiday Homework\*: The best English model will be awarded a prize.
- 5. \*Vocabulary Words\*: Students are expected to learn vocabulary words, possibly with the requirement to write them twice their scrapbook.

## \*Important note\*

- All the holiday homework should be done in the scrap book.
- **Each subject's holiday homework carries 5 marks**
- $\triangleright$  Last Date of submission: 08/07/2025.
- Marks will be added in the Report card.

